PATLITE







PATLITE (U.S.A.)

PATLITE (SINGAPORE) PATLITE KOREA

PATLITE Corporation

8-8, Matsuyamachi, Chuo-ku, Osaka, Japan 542-0067 International Division, Sales and Marketing Department TEL: +81-6-6763-8220 FAX: +81-6-6763-8221

PATLITE (U.S.A.) Corporation E-mail:sales@patlite.com

20130 S. Western Ave. Torrance, CA90501, U.S.A. TEL: +1-310-328-3222 FAX: +1-310-328-2676

PATLITE (SINGAPORE) PTE LTD E-mail:sales@patlite.com.sg No.2 Leng Kee Road, #05-01 Thye Hong Centre, Singapore 159086

TEL: +65-6226-1111 FAX: +65-6324-1411

PATLITE (CHINA) Corporation E-mail:sales@patlite.cn Room 512, Jufeng Business Building, No.697-3 Lingshi Road, Shanghai China 200072 TEL: +86-21-6630-8969 FAX: +86-21-6630-8938

PATLITE Europe GmbH E-mail:info@patlite.eu

Am Soeldnermoos 8, D-85399 Hallbergmoos, Germany TEL.+49-0-811 9981 9770-0 FAX.+49-0-811 9981 9770-9

PATLITE KOREA CO., LTD. E-mail: sales@patlite.co.kr 202 Seokwang Bldg. 1361-9 Seocho-dong, Seocho-gu, Seoul, 137-863 TEL.+82-2-523-6636 FAX.+82-2-523-6637

PT. PATLITE INDONESIA (FACTORY)

LOT 321 Batamindo Industrial Park, Jalan Beringin Mukakuning, Batam 29433 Indonesia TEL: +62-770-61-1123 FAX: +62-770-61-2444



To ensure correct use of these products, read the Instruction Manual prior to use. Failure to follow all safeguards can result in fire, electric shock, or other accidents. Specifications are subject to change without notice.

ISO14001 ISO 9001 Certified

Headquarters Sanda Plant Techno Center





For the benefit of mankind and the earth, PATLITE is committed to developing environmentally friendly

Explosion Protection & Harsh Environment



Explosion-Safe Intrinsically-Safe Robust Heavy Duty





"New Frontiers in Safety, Security and Comfort" is PATLITE's mission.

PATLITE offers state-of-the-art equipment for process and industrial automation for over 60 years. Our Innovative and robust design, backed by a powerful commitment and years of knowledge, has made PATLITE the world's best known manufacturer of the visual and audible signaling products. We are also dedicated to the development of explosive and harsh-environment products to demonstrate our strong commitment to serving the industry with unique and innovative solutions.

In order to identify the diversified needs of our customers, and respond quickly and satisfactorily to those needs, we have implemented the POP (Point of Production) System together with a lean-manufacturing cell-based assembly system (combination, single, and flexible assembly).

These new systems allow us to handle any order rapidly from single items to customized item orders.

We've also reduced development time and production cost by having our own in-house machinery to produce, design and manufacture metal moldings and plastic materials with the use of injection machinery.

From designing to production, from raw material to the finished product, we also manage our quality control throughout the entire process. This is how we maintain our world class quality reputation in the visual, audible signaling and networking information products.

From designing to production, quality control is managed throughout the process.



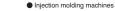
Design with 3-D CAD

Manufacturing of metal









World-wide Sales, Marketing and After-sales Support Network.



Wide-range of Innovative and World-class Quality Products.

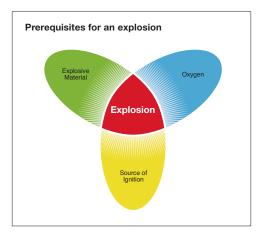


■ How Explosion Occurs

Mixture of oxygen and explosive substance develop explosive gases. When the concentration of the substance in air is within the lower and upper explosive limits, the mixture can be ignited.

To prevent an explosion, one of three prerequisites must be eliminated. To make equipment an ignition-free to install in explosive environment is one of the solutions.

PATLITE offers Explosion Proof, Explosion-Safe, Intrinsically-Safe visual and audible signaling products as well as LED illumination work lights in order to increase safety in the work environment.



■ An explosive environment is categorized in three segments, Zone 0, Zone 1 and Zone 2, depending on the hazardous level of gases and vapors.

Zone 0

An area where an explosive atmosphere consisting of a mixture of air containing flammable substances in the form of gas, liquid, or vapor is continuously present and/or frequent.

Zone '

An area where an explosive atmosphere consisting of a mixture of air containing flammable substances in the form of gas, liquid or vapor is likely to occur under normal conditions on occasion.

Zone 2

An area where an explosive atmosphere consisting of a mixture of air containing flammable substances in the form of gas, liquid, or vapor is not likely to occur under normal conditions. However, if it occurs, it will only be for short periods of time.



■ Various Applications for Explosion-Proof, Explosion-Safe and Harsh Environments.

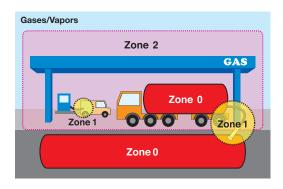
	Branch	Explosion Hazard
	Power Generation Companies	● Lump Coal Dust
	Woodworking Industry	Saw Dust Fine Wood Chips
	Metal-work Operations	Explosive Metal Dust Spark-ignitable Metal Dust
- T	Food/Beverage Industry	Ignitable Grain Dust Explosive Sugar Dust
	Refinery Industry	Hydorocarbons close to their flash-points Oil Processing Plants
	Waste Disposal Companies	Waste-water Treatment Gasses
	Landfills/Civil Engineering	Flammable Landfill Gases Uncontrolled Gas Emissions Flammable Gas from poor ventillation sources
HHH	Pharmaceutical Industry	Alcohol Solvents Materials explosive when mixed
	Gas Suppliers	Natural Gas Leakage Natural Gas Emissions
	Paint-spraying Operations	Overspray in Spray-paint Bays Solvent Vapor Emissions
	Recycling Operations	Unemptied flammable gas/liquid containers Biodegradable Material Emitting Explosive Gasses
fi	Chemical Industry	Flammable Gases Flammable Liquids Flammable Solids
DOD TO THE PROPERTY OF THE PRO	Agriculture	Bio-gas Production Plants Bio-gas Located on Farms

Classification of Hazardous Areas

■ Gases/Vapors

A tank filled with flammable liquid: There is a potential risk of an explosion which may occur inside the tank. Therefore, the inside of the tank is categorized as Zone 0. Vapor may escape on occasion through the vent on the top of the tank, therefore the area around the vent is categorized as Zone 1.

The vapor may also run down the outside of the tank, developing another explosive environment, so the area around the tank is categorized as Zone 2.



		Constant Exposure	Occasional Exposure	Rare and Temporary	
ATEX	EC60079-10	Zone 0 (Category 1)	Zone 1 (Category 2)	Zone 2 (Category 3)	
IEC	IEC60079-10	Zone 0	Zone 1	Zone 2	
	NEC505	Zone 0 (class I)	Zone 1 (class I)	Zone 2 (class I)	
	NEC500	Division 1	Division 2 (Class I)		

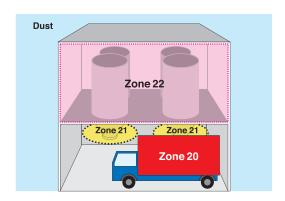
Dust

At a mill with a feed hopper and filter: A product, which causes dust particles mixed with sufficient air to cause an inflammable mixture, is loaded into a hopper.

Inside the feed hopper and filter, it is categorized as Zone 20. While the product is being loaded, the mixture of dust and air

causes a potentially explosive compound in the area where the product is loaded into the hopper, so the area outside the hopper is categorized as Zone 21.

Around the hopper where a potential inflammable atmosphere exists temporarily is categorized as Zone 22.



		Constant Exposure	Occasional Exposure	Rare and Temporary	
ATEX	EC61241-10	Zone 20 (Category 1)	Zone 21 (Category 2)	Zone 22 (Category 3)	
IEC	IEC61241-10	Zone 20	Zone 21	Zone 22	
US	NEC505	_	_	_	
	NEC500	Division	Division 2 (Class II)		

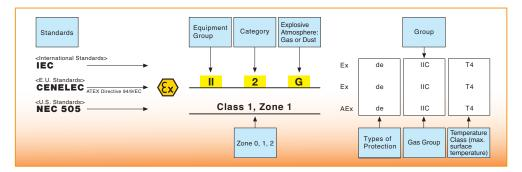
■ Relationship of IEC, CENELEC, NEC 505 and NEC 500

IEC: International Electrotechnical Commission

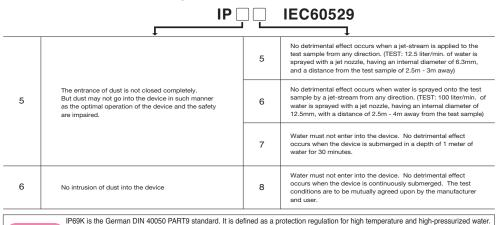
CENELEC: European Committee for Electrotechnical Standardization

NEC: National Electrical Code

IEC/CENELEC	Zone 0	Zone 1		Zone 2		
USA:NEC 505	Zone 0	Zone 1		Zone 2		
USA:NEC 500	Divisio	on 1		Division 2		
	Explosive Material	Class	Group	Explosive Material	Class	Group
Gas, Vapor or Liqui		1	A, B, C, D	Gas, Vapor or Liquid	I	A, B, C, D
Dust		II	E, F, G	Dust	II	E, F, G
	Fibers	III		Fibers	III	




■ IP Protection Rate: Index of Ingress Protection



1P69K is the German DIN 40050 PART9 standard. It is defined as a protection regulation for high temperature and high-pressurized water.

Water is heated up to 80 °C and sprayed at a water pressure in the range from 80 to 100 bars at 14 to 16 liters per minute at the test object. The test object is at a distance of 100 to150 mm from the nozzle and sprayed in all directions at 0, 30, 60, and 90 degrees, then sprayed at a horizontal angle while it is being rotated, all done for a period of 30 seconds without being affected by water penetration.





Note: Model CLA LED light bars comply with IP69K See page 16 for more details.

5

Explosion-proof Maintenance Free LED Signal Lights

The EDLM and EDWM series LED signal lights are visual warning and status indicating lights for use in hazardous locations that requires compliance with the ATEX Directive 94/9/EC (CENELEC standard) or NEC Article 505 certification.

The EDLM and EDWM series offers wide range of voltages and versatile mounting options to meet various applications. The following chart explains the comparison between the ATEX Directive 94/9/EC (CENELEC standard) and NEC Article 505 certification. To find the most suitable models, refer to page 9 and 10.

EDLM EDWM

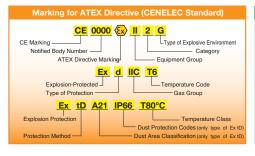
■ Protection Method (ATEX/IEC)







■ Standard Markings





■ Explosion-proof Protection

	Europe (A	Europe (ATEX Directive / (CENELEC) International (IEC)			North America Class I				
Protection Method	Protection	Zone	CENELEC	IEC		NEC505		NEC	C500
Protection wethou	Code	Zone	ATEX	IECEx	Protection	Zone	US	Division	US
Flameproof	Ex d	1, 2	EN60079-1	IEC60079-1	AEx d	1, 2	ANSI/ISA 60079-1	1, 2	FM3615 UL1203
Increased Safety	Exe	1, 2	EN60079-7	IEC60079-7	AEx e	1, 2	ANSI/ISA 60079-7	-	_
Intrinsic Safety (2 faults)	Ex ia	0, 1, 2	EN60079-11	IEC60079-11	AEx ia	0, 1, 2	ANSI/ISA 60079-11	1, 2	FM3610 UL913
Intrinsic Safety (1 fault)	Ex ib	1, 2	EN60079-11	IEC60079-11	AEx ib	1, 2	ANSI/ISA 60079-11	-	_
Purged/Pressurized	Ехр	1, 2	EN60079-2	IEC60079-2	AEx p	1, 2	ANSI/ISA 60079-2	1, 2	FM3620 NFPA496
Encapsulation	Ex m	1, 2	EN60079-18	IEC60079-18	AEx e	1, 2	ANSI/ISA 60079-18	-	_
Non-incendiaries	-	_	_	_	_			2	FM3611 UL1604
Type-n	Ex n	2	EN60079-15	IEC60079-15	AEx n 2 ANSI/ISA 60079-15		-	_	

■ Zone Classification

	CENELEC IEC	NEC505	Hazardous Area Classification
Gases	Zone 0	Class I Zone 0	An area where the mixture of explosive gas is continuously present or present for long periods.
Vapors	Zone 1	Class I Zone 1	An area where the mixture of explosive gas can be present during normal operation.
чарого	Zone 2	Class I Zone 2	An area where the mixture of explosive gas is not normally present, but if it occurs, it will only be for brief periods of time.
	Zone 20		An area where the mixture of incendiary dust is continuously present or present for long periods.
Dust	Zone 21	_	An area where the mixture of incendiary dust can be present during normal operation.
	Zone 22		An area where the mixture of incendiary dust is not normally present, but if it occurs, it will only be for brief periods of time.

■ ATEX Directive (CENELEC)

Equipment Group	Category- Protection Level	Explosive Environment	Flammable Substances	Hazardous Areas
I -mines	M1- Very High Level	Constant Exposure Methane		_
1 -1111163	M2- High Level	Ocassional Exposure	Coal Dust	_
	1- Very High Level	Constant Exposure	Gases	Zone 0 (Gases) Zone 20 (Dust)
II -other areas	2- High Level	Ocassional Exposure	Vapors Mists	Zone 1 (Gases) Zone 21 (Dust)
	3- Normal Level	Rare and Temporary	Dust	Zone 2 (Gases) Zone 22 (Dust)

■ ATEX/IEC Classification for Gases & Temperature Coding

	T1 (450°C)	T2 (300°C)	T3 (200°C)	T4 (135°C)	T5 (100°C)	T6 (85°C)
1	Methane	(300-C)	(200°C)	(135-C)	(100-C)	(85-C)
IIA	Acetone ethane Propane	Ethyl Alcohol Cyclohexane n-butane	Gasoline Aircraft fuel Diesel fuel	Acetaldehyde	_	_
IIB	Lighting gas Acrylonitrile	Ethylene Ethylene oxide	Ethylene glyco Hydrogen sulphide	Ethyl-ether		
IIC	Hydrogen	Acetylene	_	_	Carbon Bisulfide	Coal disulphide

Explosion-Safe Visual/Audible Signaling Products & LED Light Bars

A wide range of visual and audible signaling products, as well as super bright LED light bars, designed for use in hazardous locations that require the ATEX Directive 94/9/EC (CENELEC Standard). These unique and innovative models meet the

criteria for Zone 2 (gas) and Zone 22 (dust) atmospheres. The CLA series LED light bars meets the criteria for intrinsically safe applications.

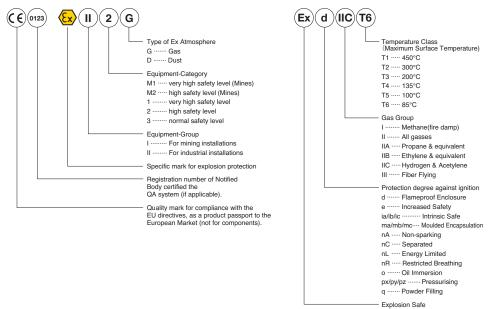


(E	$\langle \rangle$
10	<u>~</u> /

	LED Signal Towers Hazardous Area							
Model Selection	Page	CENELEC Standard	Explosion Safety	Gas	Dust			
AR-070 Series	11	EN60079-0, EN60079-15	CE (II DG Ex nA II T4, Ex tD A22 IP65 T85°C	Zone2	Zone22			
AR-078 Series	12	EN60079-0 , EN60079-15	CE 🔂 II DG Ex nA II T4, Ex tD A22 IP65 T85°C	Zone2	Zone22			
	MP3 Field Progmmable Annunciator integrated with LED tower							
Model Selection	Page	CENELEC Standard	Explosion Safety	Gas	Dust			
LKEHFV/EXN	13	EN60079-0, EN60079-15	CE 🔂 II DG Ex nA II T4, Ex tD A22 IP65 T85°C	Zone2	Zone22			
LKEHFE/EXN	KEHFE/EXN 13 EN60079-0 , EN60079-15 CE IDG Ex nA II T4, Ex tD A22 IP65 T85°C		Zone2	Zone22				
	Voice Annunciator, Melodies & Chimes Horns							
Model Selection	Page	CENELEC Standard	Explosion Safety	Gas	Dust			
PVW04JF/EXN	14	EN60079-0, EN60079-15	CE 🔂 II DG Ex nA II T4, Ex tD A22 IP65 T85°C	Zone2	Zone22			
EWH24E/EXN	15	EN60079-0 , EN60079-15	CE 🔂 II DG Ex nA II T4, Ex tD A22 IP65 T85°C	Zone2	Zone22			
	Super Bright LED Light Bars Hazardo							
Model Selection	Page	CENELEC Standard	CENELEC Standard Explosion Safety		Dust			
CLT3024S-CD	16	EN60079-0, EN60079-15	CE 🔂 II DG Ex nA II T4, Ex tD A22 T135°C	Zone2	Zone22			
CLF2024/EXN	16	EN60079-0 , EN60079-15	CE 🔂 II DG Ex nA II T4, Ex tD A22 T135°C	Zone2	Zone22			
CLA series	16	EN60079-15	CE (x) II DG Ex nL IIC T4, Ex iD A22 T135°C	Zone2	Zone22			

^{*} These products are manufactured by PATLITE, converted to Ex Certification by Artidor, and sold by Patlite.

Markings



EDLM SERIES & EDWM SERIES EXPLOSION-PROOF



Descriptions

The EDLM (colored 3 tiered LED) and EDWM (colored 5 tiered LED) are innovative LED maintenance free Signal Towers. The robust design with pressure and flame-proof housing is ideal for use in potentially flammable and hazardous explosive atmospheres such as chemical, petrochemical, combustible dust, production of mineral/natural gas, and even in the manufacturing of polysilicon for the photovoltaic, semi-conductor industries, as well as the food and beverage industries.

■ Features

- Housing: Aluminum alloy
- Glass: Borosilicate glass
- Terminals: Easy wire connection to the Signal Tower by opening the bottom
- Mounting: Upright, Wall Mount, Vertical-mount, and Horizontal Mount
- LED color: Different color configurations are possible to custom-design
- Voltage: 24VAC/DC, 120VAC, 230VAC, 90-250VAC are available.

• Wire core size: 0.5mm₂~0.8mm₂, AWG₂₀~AWG₁₈

■ EDLM & EDWM meet the specifications shown in the shaded areas below

CENELEC Star	ndards for Europe		 ATEX directive is CENELEC standard. 			
Classification Standard		PATLITE Models	Present Continuously	Present Intermittently	Present Abnormally	
ATEX, IEC/EU Directive 94/9/EC	IEC 60079-10 EN 60079-10	EDLM, EDWM	Zone 0	Zone 1	Zone 2	

NEC Standards	s for the USA		 NEC standard is National Electrical Code. 			
Classification Standard		PATLITE Models	Present Continuously	Present Intermittently	Present Abnormally	
NEC Article 505	ANSI/NFPA 71	EDLM, EDWM	Zone 0	Zone 1	Zone 2	
NEC Article 500	ANSI/NFPA 70	_	Division 1		Division 2	

■ CENELEC (ATEX Directive)

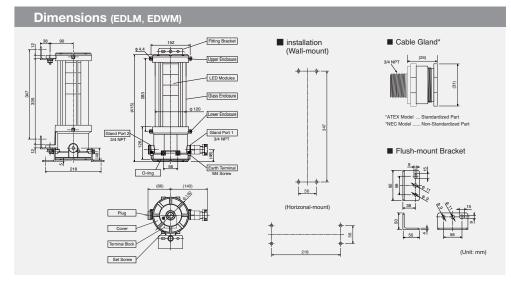
		,							
Model	EDLM-302FE	EDLM-312FE	EDLM-323FE	EDWM-502FE EDWM-5M2FE					
Voltage Rating	AC/DC 24V	AC 120V	AC 230V	AC/DC 24V	AC 90~250V				
Signal line Current		Red/Amber: 52.5mA Red: 22.6mA, Amber: 26.6mA, Green: 17.5							
(Per LED Module)		Green: 20.0mA		Blue/Whi	te: 38.9mA				
Explosion Protection		©∥2G E	x d IIC T6 (Zone1,2)						
Ratings			x tD A21 IP66 T80°C (Zo	ne21,22)					
OperatingTemperature		-20	°C~+50°C (no ice)						
Operating Humidity		45%~85%RH (Keep from dew condensation)							
Ambient Pressure	80∼110kpa								
Lighting Pattern	Flashing (60±12 flashes per minute) / Continuous Light								
Protection Rating	IP66								
Vibration Resistance		9.8m/s²							
Mounting		Outdoor & Indoor Uprigh	t	Outdoor & Indoor	Upright & Sideways				
I consider a site o		Red: 350mcd, Amber: 580mcd	Red/Green/V	Vhite: 1000mcd					
Luminosity		Green: 1300mcd	Amber: 700mc	d, Blue: 300mcd					
Mass (Main Body)		4.3kg		4.	7kg				
		Upper & Lowe							
	(Housing Finish: Melamine-baked Finish)								
Material		Glas	s Case : Borosilicate Glass						
			Bracket: Stainless Steel (SUS	3 316)					
			Gland : Brass	/					
	Cable dialiti - Blass								

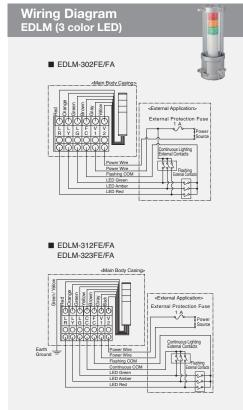
■ NEC Article 505

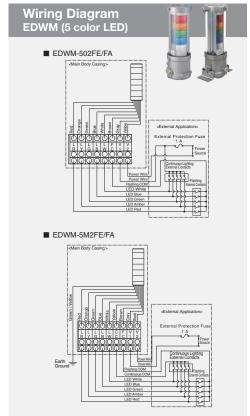
Model	EDLM-302FA	EDLM-312FA	EDLM-323FA AC 230V	EDWM-502FA	EDWM-5M2FA				
Voltage Rating	AC/DC 24V	AC 120V	AC/DC 24V	AC 90~250V					
Signal line Current		Red/Amber: 52.5mA		Red: 22.6mA, Amber: 2	26.6mA, Green: 17.5mA				
(Per LED Module)		Green: 20.0mA		Blue/Whit	e: 38.9mA				
Explosion Protection		Class I , Zone 1							
Ratings			AEx d IIC T6						
OperatingTemperature		-25°C	~+50°C (No Frezing)						
Operating Humidity		45%~85%RH (Keep from dew or condensation)							
Ambient Pressure	80∼110kpa								
Lighting Pattern		Flashing (60±12 flashes per minute) / Continuous Lighting							
Protection Rating			IP66						
Vibration Resistance			9.8m/s ²						
Mounting		Outdoor & Indoor Upright	t	Outdoor & Indoor	Upright & Sideways				
Luminositu		Red: 350mcd, Amber: 580mcd		Red/Green/W	hite: 1000mcd				
Luminosity		Green: 1300mcd		Amber: 700mcc	d, Blue: 300mcd				
Mass (Main Body)	4.3kg 4.7kg								
		Upper & Lower cas	se: Aluminum Alloy (Housing Finish: Melami	ne-haked Finish)					
Material		Glass car	se : Borosilicate Glass	54.04511)					
			et: Stainless, Steel (sus 316)					
		i ittilig brack	Gtanness, Steel (Sus 510	,					

(Ex Testing Authority PTB, NEC Article 505 Testing Authority









AR-070 SERIES EXPLOSION-SAFE

Explosion-safe Signal Light Ø40mm

■ Description

Explosion-safe Signal Light featuring an LED light that is versatile and energy-efficient. The vertical and horizontal cut lenses in combination with a double-reflection system enhances the LED light diffusion to create a unique, full and brilliant light. The lenses and main body are made of strong synthetic materials with characteristics to withstand harsh environments. The Signal Light can be ordered in any combination from 1 to 5 LED units with any color combination. In addition to its "continuous lighting" condition, the Signal Light can also be ordered with flashing / non-flashing functions, as well as with two super-loud alarm sounds with an 85dB (at 1m) output.

■ Features

- Explosion-safe for gas and dust
- Suitable for Zone 2 and Zone 22
- CE compliance in accordance to ATEX
- Full and brilliant lumination
- LED double reflection lighting system
- Different lens colors available
- From 1 to 5 tiers
- · Available with "flashing/non flashing" and two
- audible buzzer alarm sounds
- Ingress protection of IP65
- Wall mount or direct mount





Dimensions

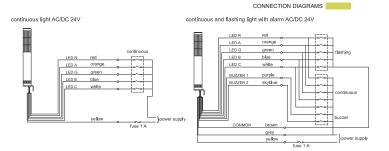
SIGNAL LIGHT

BRACKET

Specifications

Explosion-safety:	C €
CE conformities:	EN 60079-0, EN 60079-15, EN 61241-0, EN 61241-1
Certification:	EC-Declaration of conformity
Ambient Temperature:	-30 °C to +60 °C
Ingress Protection:	IP65 to EN 60529
Material:	ABS towerbody, polyester glassfibre reinforced base
Lighting Source:	Multiple LEDs with double reflection system
Acoustical Source:	Buzzer 85 dB (1m) with two different tones
Rated Voltage:	24 V AC/DC
Assembly position:	As desired
Activation Time:	100%
Module Colors Available:	Red, Amber, Green, Blue, Clear/white
Cable:	Factory sealed cable, Ø 8 mm, length 3 meter

	CURRENT	RATINGS	
LE	ED .	BUZ	ZER
Signal Lii	ne Current	Signal Line Current	Inrush Current
Red, Amber	Green, Blue, Clear	Signal Line Current	illusii Cuitelii
approx. 30 mA	approx. 25 mA	approx. 40 mA	approx. 250 mA



EXPLOSION-SAFE SIGNAL LIGHT										
How to order	Code	Voltage	Code	No. of Stacks	Code	Colors*	Code			
Continuous lighting (only) 1 1 Red 2 Amber 2 2 Amber 3 Green 9 24V AC/DC 1 1-5 3 Green 9 2 2 2 2 2 2 2 2 2 2 2 2 2 2 2 2 2 2										
Continuous/Flashing lighting and two Audible alarms	2	24V AO/DC	'	1-5	4 5	Blue Clear/White	ВС			
Type number AR-070 0 1 / - RYGBC *Colors are arranged from top to bottom										

AR-078 SERIES EXPLOSION-SAFE

Explosion-safe Signal Light Ø60mm

Description

Explosion-safe Signal Light featuring an LED light that is versatile and energy-efficient. The vertical and horizontal cut lenses in combination with a double-reflection system enhances the LED light diffusion to create a unique, full and brilliant light. The lenses and main body are made of strong synthetic materials with characteristics to withstand harsh environments. The Signal Light can be ordered in any combination from 1 to 5 LED units with any color combination. In addition to its "continuous lighting" condition, the Signal Light can also be ordered with flashing / non-flashing functions, as well as with two super-loud alarm sounds with an 90dB (at 1m) output.

Features

- Explosion-safe for gas and dust
- Suitable for Zone 2 and Zone 22
- CE compliance in accordance to ATEX
- Full and brilliant lumination
- LED double reflection lighting system
- · Different lens colors available
- From 1 to 5 tiers
- 3/4" NPT bracket for pole mount is available as an option.
- Available with "flashing/non flashing" and
- two audible buzzer alarm sounds
- Ingress protection of IP65 Wall mount or direct mount





Dimensions

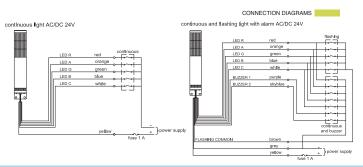
SIGNAL LIGHT

3/4" NPTbracket (Option)

Specifications

Explosion-safety:	C € II 3 GD; Ex nA II T4; Ex tD A22 IP65 T85°C
CE conformities:	EN 60079-0, EN 60079-15, EN 61241-0, EN 61241-1
Certification:	EC-Declaration of conformity
Ambient Temperature:	-30 °C to +60 °C
Ingress Protection:	IP65 to EN 60529
Material:	ABS towerbody, polyester glassfibre reinforced base
Lighting Source:	Multiple LEDs with double reflection system
Acoustical Source:	Buzzer 90 dB (1m) with two different tones
Rated Voltage:	24 V AC/DC
Assembly position:	As desired
Activation Time:	100%
Module Colors Available:	Red, Amber, Green, Blue, Clear/white
Cable:	Factory sealed cable, Ø 8 mm, length 3 meter

LED BUZZER Signal Line Current Red, Amber Green, Blue, Clear Signal Line Current Inrush Current		CURRENT	RATINGS	
Red, Amber Green, Blue, Clear Signal Line Current Inrush Current	L	ED	BUZ	ZER
Hed, Amber Green, Blue, Clear	Signal L	ine Current	Signal Line Current	Inruch Current
	Red, Amber	Green, Blue, Clear	Signal Line Current	illusii Cullelii
approx. 30 mA approx. 25 mA approx. 40 mA approx. 250 mA	approx. 30 mA	approx. 25 mA	approx. 40 mA	approx. 250 mA



EXPLOSION-SAFE SIGNAL LIGHT										
How to order	Code	Voltage	Code	No. of Stacks	Code	Colors*	Code			
Continuous lighting (only)	1	24V AC/DC		1-5	1 2 3	Red Amber Green	R Y G			
Continuous/Flashing lighting and two Audible alarms	2	24V AO/DC	'	1-5	4 5	Blue Clear/White	B C			
Type number AR-078 0 1 / - RYGBC *Colors are arranged from top to bottom										

LKEHFE/EXN, LKEHFV/EXN EXPLOSION-SAFE

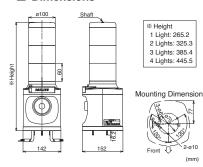
C (D II 3 GD; Ex nA II T4; Ex tD A22 IP65 T85°C 94/9/EC (ATEX) and 2004/108/EC (EMC) EN60079-15, EN60079-0, EN61241-1, EN61241-

105dB(A) MP3 Field Programmable Announciator, Melody Horn

- Explosion-safe for gas and dust
- Suitable for Zone 2 and Zone 22
- CE compliance in accordance to ATEX
- Super bright LED colors correspond to different voice, sounds, chimes and melodies.
- Voice alert messages of up to 63 seconds (64kbit/s) with 5 channels can be played back.
- 32 combinations of sounds, chimes and melodies are pre-recorded.
- 8 sounds can be played back by a bit input, and 32 sounds by binary input.
- Volume is adjustable from 0 to 105dB at 1 meter.
- Field programmable with MP3 by SD card for the model LKEHFV/EXN.
- Well visible with the super bright 100mm diameter LED from far distance.
- Robust design to withstand against 2G vibration.
- The body is made of Acrylonitrite-Ethlene-Styrene for weather resistant.
- Easy to control by only one common wire for both LED units and audible signals.
- NPN is standard. PNP open colletor type is also available on order.
- Protection rating of IP65



Dimensions



Model	MP3	LED stack	Power
LKEHFE-F/EXN		3	14.2W
LKEHFE-W/EXN		3	14.2W
LKEHFV-F/EXN	Supports	3	14.2W
LKEHFV-W/EXN	Supports	3	14.2W

- · LED units can be stacked to 1, 2, and 4 on order.
- SD card for the model LKEHFV-F/EXN and LKEHFV-W/EXN sold separately.

■ Sound Selection Charts

- 32 sounds are pre-recorded in one unit. 4 sound types are available.
- 8 sounds can be played back by a bit input, and 32 sounds by binary input.

Веер	Beep Stutter + Bell		Annie Laurie	
Stutter	Synthesized Melody	Galactic Motor	London Bridge	
Bell	Chime	Ringing Phone	Mary`s Lamb	
Yelp	Call Sign	Two Tone	Camptown Races	
Rapid Hi Lo	Train Ride	Alarm Clock	Amaryllis	
Melody Chime	Galloping Hi Lo	Ringing Hi Lo	Symphony #40	
Synthesized Piano	Alien Chatter	Fur Elise	Ave Maria	
Synthesized Bell	Falling Crystals	Minuet	Grandfather's Clock	









R10 (2x)

Wall mount bracket for LKEHFE-W/EXN & LKEHFV-W/EXN

■ Specifications

Model	Rated Voltage	Voltage Range	MP3, Melody	Operating Temperature	Recordable Duration	Sound Pressure (at 1m)	Mounting Brackets	Messages	Mass
LKEHFE-F/EXN			Type-E		Prerecorded		Flush mount	8ch bit input, 32ch binary input	2.8Kg
LKEHFE-W/EXN	24VDC	24VDC +/-10%	Type-E -10C to +50C,		Prerecorded	105dB	Wall mount	8ch bit input, 32ch binary input	3.2Kg
LKEHFV-F/EXN	24000	MPEG1-Audio layer III, 64kbit/s Humidity 85% or less	63 sec.		Flush mount	5ch bit input, 31ch binary input	2.8Kg		
LKEHFV-W/EXN			MPEG1-Audio layer III, 64kbit/s		63 sec.		Wall mount	5ch bit input, 31ch binary input	3.2Kg

PVW04JF/EXN EXPLOSION-SAFE

(🚱 II 3 GD; Ex nA II T4; Ex tD A22 IP65 T85°C 94/9/EC (ATEX) and 2004/108/EC (EMC) EN60079-15, EN60079-0, EN61241-1, EN61241-0

105dB (at 1m) Voice Annunciator ADPCM 64kbit/s

- Explosion-safe for gas and dust
- Suitable for Zone 2 and Zone 22
- CE compliance in accordance to ATEX
- 4 pre-recordable messages on EPROM
- . Maximum 63 seconds for recording time.
- Adjustable audible sound volume up to 105dB at 1 meter
 ADPCM 64kbit/s clear sound quality from an LSI digital voice synthesizer.
- Indoor Installation: upright, inverted, and sideways.

 Outdoor: upright installation only.
- Provided with an anti-corrosive stainless steel mounting bracket.
- 12/24VDC & 12/24VAC
- Protection rating of IP65

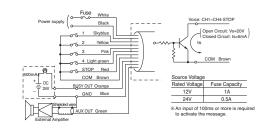


PVW04JF/EXN



■ Dimensions

■ Wiring Diagram



Channel Priorit

STOP (Red) >CH4 (Light green) >CH3 (Pink) >CH2 (Yellow) >CH1 (Skyblue)

Note: The greater number has priority when any of the channels are activated simultaneously.

■ Specifications

Model	Rated Voltage	Voltage Range	Power Consumption	Volume	Outer Contact Capacity	Operating Temperature Range	Auxiliary Input	Channel	AUX Output	BUSY Output	Max Message Time	Protection	Mass
PVW04J /EXN	12/24V AC/DC	8~28V AC 9~35V DC	12W	Max. 105dB at 1m	More than 10mA	-10°C~+55°C Humidity 85% or less.	Non-voltage Contact 4/1bit	4	-10dBv 600	Max. load 24V DC 500mA	63 sec.	IP65	1.3kg

13

EWH24E/EXN EXPLOSION-SAFE

(🖟 🕟 II 3 GD: Ex nA II T4: Ex tD A22 IP65 T85°C 94/9/EC CENELEC: EN60079-15. EN60079-0. EN61241-1. EN61241-0

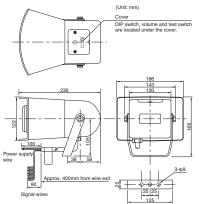
105dB (at 1m) Melodies & Chimes Horn

- · Explosion-safe for gas and dust
- Suitable for Zone 2 and Zone 22
- CE compliance in accordance to ATEX
- 32 combinations of melodies, chimes and sounds are pre-recorded.
- Adjustable audible sound volume up to 105dB at 1 meter
- Indoor Installation: upright, inverted, and sideways.
 Outdoor: upright installation only.
- · Provided with the anti-corrosive stainless steel mounting bracket.
- NPN is standard for the EWH type. PNP open collector is available on order.
- CE compliant : 24VAC/DC only
- IP65





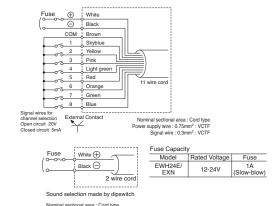
Dimensions



Test Switch

The test switch can be used to check the operation or adjust sound volume (Located under the cover).

■ Wiring Diagram



Channel priority

8 (Blue) > 7 (Green) > 6 (Orange) > 5 (Red) > 4 (Lightgreen) > 3 (Pink) > 2 (Yellow) > 1 (Skyblue) The greater number has priority when any of the channels are activated simultaneously.

■ Sound Selection Charts

• Pre-recorded on model EWH24E/EXN

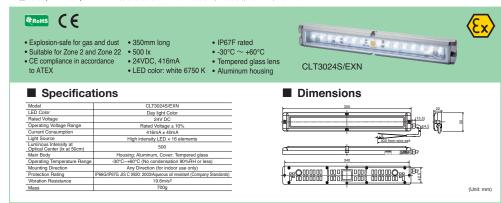
Веер	Stutter + Bell	Inverted Revelle	Annie Laurie
Stutter	Synthesized Melody	Galactic Motor	London Bridge
Bell	Chime	Ringing Phone	Mary`s Lamb
Yelp	Call Sign	Two Tone	Camptown Races
Rapid Hi Lo	Train Ride	Alarm Clock	Amaryllis
Melody Chime	Galloping Hi Lo	Ringing Hi Lo	Symphony #40
Synthesized Piano	Alien Chatter	Fur Elise	Ave Maria
Synthesized Bell	Falling Crystals	Minuet	Grandfather's Clock

■ Specifications

_											
	Model	Rated Voltage	Voltage Range	Power Consumption	Volume	Outer Contact Capacity	Operating Temperature Range	Auxiliary Input	Channel	Protection Rating	Mass
	EWH24E/ EXN	12/24V AC/DC	8~28V AC 9~35V DC	8W	Max. 105dB at 1m	No more than 5A	-20°C~+60°C Humidity 85% or less.	EWH: Non-voltage Contact	8ch/1bit or 32ch/binary	IP65	1.2kg

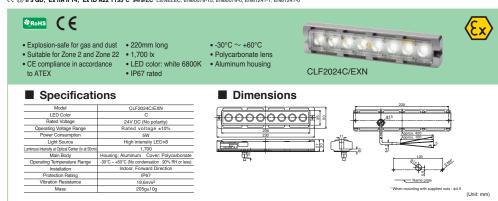
CLT3024S/EXN EXPLOSION-SAFE

(& II 3 GD: Ex nA II T4: Ex tD A22 T135°C 94/9/EC CENELEC: EN60079-15. EN60079-0. EN61241-1. EN61241



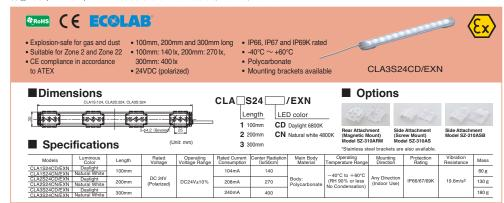
CLF2024C/EXN EXPLOSION-SAFE

(€ 13 GD: Ex nA II T4: Ex tD A22 T135°C 94/9/EC CENELEC: EN60079-15 EN60079-0 EN61241-1 EN61241-0



CLA SERIES INTRINSICALLY-SAFE

(& II 3 GD; Ex nL IIC T4, Ex iD A22 T135°C 94/9/EC CENELEC: EN60079-15, EN61241-11, EN61241-0



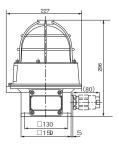
RES-A Heavy Duty Revolving Warning Light for Harsh Environment

Robust Heavy Duty Revolving Warning Light

- φ224mm diameter.
- Integral Rotating Parabolic Reflector: For enhanced visibility from a distance.
- Installation: Indoors-upright, inverted, sideways; Outdoors-upright only.
- Main Body: Aluminum alloy die-cast with silver color baked finish.
- Dome: Acrylic resin covered with clear hard-glass, and metal guard.
- · Available Colors: Red, Amber, Green and Blue.
- · Approved by: TIIS (Technology Institution of Industrial Safety).
- IP66
- The metal cable gland is an optional part. Needs to order separately.



Dimensions



■ RES-A Type

Model	Rated Voltage	Current	Rotations per Minute	Bulb	No.	Mass
©RES-12A	12V DC	0.9A	170	12V10W	9	
©RES-24A	24V DC	0.5A	170	24V10W	10	
©RES-48A	48V DC	0.3A	0.3A 150		11	
RES-100A	100~110V AC	0.1A		12V5W	12	6.5kg
©RES-120A	115~120V AC	U.1A	170			
RES-220A	200~220V AC	0.05A	170			
©RES-240A	230~240V AC	0.05A				

Bulb...G18 BA15S

(): Special Order

Mounting Dimension



(mm)

TIIS is a non-governmental, non-profit and self-sustaining organization founded in Japan in 1965 and recognized by the Minister of Health, Labor and Welfare as a juridical incorporation, to help reduce industrial accidents and contribute towards the benefits of industrial sectors in Japan through its various technological activities.



RLR Robust Heavy Duty 11.2G LED Super Bright Beacons for Harsh Environment

HS (

- 162mm diameter • 11.2G Anti-Vibration
- IP66 Protection
- Robust Heavy-duty Design
- Dual LED with Twin Reflector
- Maintenance-free with Brushless Motor
- Strong Polycarbonate Housing
- CE Compliant (12/24VDC)



LED + Brushless Motor + Bearing Mechanism



Long Life

The RLR has many advantages compared to a rotating beacon with incandescent bulb and standard motor. The LEDs last approximately 20 times to 40 times

longer than an incandescent bulb. The combination of the brushless motor and bearing mechanism allows the RLR to operate from 8,000 hrs to 10,000 hrs, compared to 5,000 hrs for other rotating beacons.

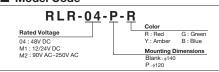




4.5G (44.1m/s₂)

Construction Machinery

■ Model Code



■ Specification

Model	Rated Voltage	Operating Voltage Range	Vibration Resistance	Operating Temperature Range	Dome	Mas
RLR-M1	12/24V DC	9.5~15V DC	110m/s²(11G	-30°C~+70°C	-R (Red) -Y (Amber)	1.0
RLR-04	48V DC	20~30V DC	· 110m/s (11G	10m/s (11G) -30 C~+70 C		1.01
RLR-M2	90~250V AC	90~250V AC	45m/s ² (4.5G)	-10°C~+50°C	-G (Green) -B (Blue)	1.06



Passenger Car



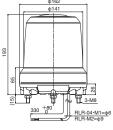


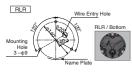


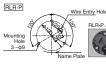


High Protection

Dimensions







mr



Emergency Vehicle



Dump Truck